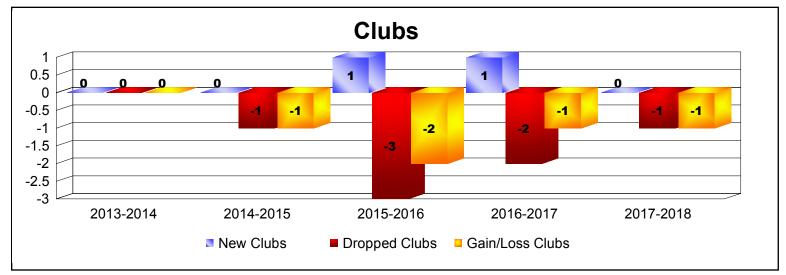
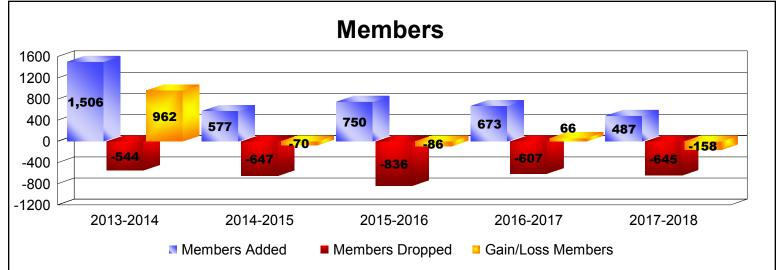
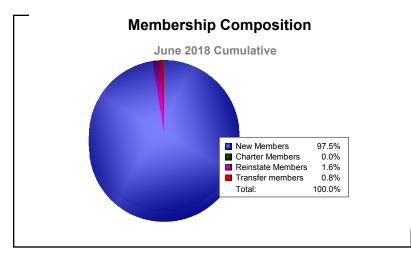
District 336 A

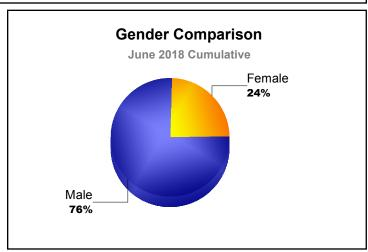
As of June 2018 Cumulative

Year	New Clubs	Dropped Clubs	Gain/ Loss Clubs	New Members	Charter Members	Reinstate Members	Transfer Members	Total Member Added	Total Members Dropped	Gain/ Loss Members
2013-2014	0	0	0	1494	0	4	8	1506	-544	962
2014-2015	0	-1	-1	567	1	2	7	577	-647	-70
2015-2016	1	-3	-2	717	23	0	10	750	-836	-86
2016-2017	1	-2	-1	605	43	18	7	673	-607	66
2017-2018	0	-1	-1	475	0	8	4	487	-645	-158
Average	0	-1	-1	772	13	6	7	799	-656	143









MBR0065 Page 1 of 1 8/27/2018 9:23:48AM